Texas Panhandle Comprehensive Economic Development Strategy

CEDS 2022-2026

Adopted: August 26, 2021 Panhandle Regional Planning Commission Economic Development District



Panhandle Regional Planning Commission - Economic Development & Local Government Services Staff

Executive Director Dustin Meyer

Alex Guerrero	Local Government Services Director
Christopher Jackson	Economic Disaster Recovery Program Specialist

Paige WittharLocal Government Services Program CoordinatorNicole MooreLocal Government Services Program Specialist

Economic Development Advisory Committee (EDAC) Members

Chair Kristen Moudy

Armstrong County	Howard Heath	Hemphill County	Remelle Farrar
Briscoe County	Guy Young	Hutchinson County	Katie Lingor
Carson County	Brenda Robinson	Lipscomb County	Karen Haddon
Castro County	Daniel Jackson	Moore County	Mike Running
Childress County	Dorrance "Doc" Smith	Ochiltree County	Colby Waters
Collingsworth County	Jon Sessions	Oldham County	Jaci Robertson
Dallam/Hartley County	Vacant	Parmer County	Chris Alexander
Deaf Smith County	Vacant	Potter County	Andrew Freeman
Donley County	David Dockery	Randall County	Vacant
Gray County	Cortnie Patterson	Roberts County	Nancy Manley
Hall County	Woodrow Richardson	Swisher County	B.J. Potts
Hansford County	Bonnie Thompson	Wheeler County	Kristen Moudy

TABLE OF CONTENTS

Letter from the Chair	iii.
Summary Background	
Geography & Population	1
Economic Foundation of the Texas Panhandle	2
CEDS Primary Research Methodology	4
Current Economic Conditions	6
SWOT Analysis	
Strengths	14
Weaknesses	16
Opportunities	18
Threats	20
COVID-19 Pandemic	21
Action Plan	23
Evaluation Framework	26
Economic Resilience	32
Acknowledgements	33



Kristen Moudy Director, Wheeler Economic Development Corporation

Chair Economic Development Advisory Committee (EDAC)

City of Wheeler Wheeler County, TX

Taken in Wheeler, Texas the photo on the right shows planters that businesses and community members have sponsored in Downtown Wheeler as part of the "We Love Local" campaign.

Letter from the **Chair**

The Panhandle Spirit runs deep within this area, and I am so proud to be a part of such a wonderful group of individuals that make up the fabric of this great region of Texas. Our goal at the end of each day is to know we served our community to the best of our ability. Wanting to leave our communities better than they were the day before, we work hard to improve quality of life. Holding firm to our deep roots in Texas history keeps us grounded. Knowing we come from people with grit and grace to withstand all that life throws at us. We know the saying "pull yourself up by your bootstraps" and we do just that! This past year has been one of lessons, heartaches, growth and possibilities and we will continue to thrive and grow. We are resilient and a true treasure in Texas! So, if you don't live here, we welcome you to come see ALL the great things we have to offer, we truly are Texans with the biggest heart.

Sincerely,

Kristen Moudy

Chairwoman Kristen Moudy



SUMMARY BACKGROUND

Geography & Population

The Panhandle Regional Planning Commission (PRPC) serves as the Economic Development District for the Texas Panhandle—the northernmost region of the state which is bordered by New Mexico on the west and Oklahoma on the north and east. The Texas Panhandle is 26,000 square miles of plains comprised of twenty-six counties and sixty-three municipalities. The current population of the region is projected to be 435,775, of which the Amarillo Metro Area in the geographic center accounts for about sixty (60) percent of the people. Outside of the Amarillo Metro Area, the region has four "micropolitan" cities with populations between 10,000 and 20,000, but most communities have populations below 4,000.

Out of twenty-six counties in the region, eighteen currently meet the Economic Development Administration (EDA) guidelines for being distressed based on the county's per capita money income (5-year ACS) or both the county's per capita money income (5-Year ACS) and per capita personal income (BEA) sitting at eighty (80) percent or less of the U.S. respective per capita income. These distressed counties including: Briscoe, Castro, Childress, Collingsworth, Deaf Smith, Donley, Gray, Hall, Hansford, Hartley, Hutchinson, Moore, Ochiltree, Oldham, Parmer, Potter, Swisher, and Wheeler. Currently no counties in the region meet the EDA distress level criteria of being at least one (1) percentage point higher than the national 24-month Average Unemployment Rate (BLS).

Figure 1.1 Map of Distressed Counties (2021 Data)

Dallan	n	9	Sherman		Hansford		Ochiltree		Lipscomb
PCPI: \$64 PCMI: \$27		PCPI: \$97,002 PCMI: \$30,467			CPI: \$65,330 CMI: \$20,410		PCPI: \$60,862 PCMI: \$23,624		PCPI: \$77,810 PCMI: \$28,131
Hartle	у		Moore	н	utchinson		Roberts		Hemphill
PCPI: \$8 PCMI: \$2			PCPI: \$46,108 CMI: \$23,001		CPI: \$43,981 CMI: \$24,434		PCPI: \$48,344 PCMI: \$30,955		PCPI: \$57,053 PCMI: \$31,530
Oldhar	n	Potter			Carson	Gray		Wheeler	
PCPI: \$5 PCMI: \$2		PCPI: \$46,086 PCMI: \$22,568			PCPI: \$48,571 ICMI: \$34,708	PCPI: \$44,127 PCMI: \$24,686			PCPI: \$44,309 PCMI: \$27,093
Deaf Sm PCPI: \$52 PCMI: \$21	,368	Randali PCPI: \$49,544 PCMI: \$34,293		PCPI: \$49,544 PCPI: \$53,422			Donley PCPI: \$45,531 PCMI: \$25,534		ollingsworth PCPI: \$42,026 PCMI: \$25,681
Parmer PCPI: \$49,541 PCMI: \$23,859	Castro PCPI: \$64, PCMI: \$21,		Swisher PCPI: \$51,7 PCMI: \$19,6	79	Briscoe PCPI: \$44,4 PCMI: \$23,5		Hall PCPI: \$33,09 PCMI: \$21,90		Childress PCPI: \$30,731 PCMI: \$21,233
Data Source: US Census Bureau: 5-Year ACS and BEA Image: Data Source: US Census Bureau: 5-Year ACS and BEA Image: Distressed PCPI = Per Capita Personal Income US PCPI: \$56,490 Image: Distressed PCPI = Per Capita Personal Income US PCPI: \$56,490 Image: Distressed PCMI = Per Capita Money Income US PCMI: \$34,103									

Economic Foundation of the Texas Panhandle

The Texas Panhandle's economy has largely been tethered to agriculture, energy, and the defense industry. Many of the Texas Panhandle's communities were founded on the back of the region's ranching heritage in the 1870's and 1880's with famed ranches such as the XIT and JA Ranch. Towns formed along the railroad where cattle and raw agricultural products were exported to Chicago and other trade centers. Today, the region still leads the way as the largest concentration of fed beef in the nation. According to a 2019 Texas A&M AgriLife report, if the region were its own state it would also be in the top three states for cotton production, top five for sorghum production, and top fifteen states for dairy, corn, and wheat production. Agricultural processing plants dot the region with Tyson, JBS, Cargill, Caviness Beef Packers, Merrick Pet Care, and Hilmar Cheese among the companies with facilities in the Texas Panhandle.

Discovery of oil in the region in the early 20th Century led to an oil boom in the 1920s and 1930s concentrated primarily in the Panhandle field in the north central and eastern counties of the region. The Hugoton Panhandle gas field was once considered one of the world's largest known gas reserves. Furthermore, in 1964 an estimated ninety-five (95) percent of the world's recoverable helium was produced within a 250-mile radius of Amarillo. A Phillips 66 refinery in Borger and Valero refinery in Sunray as well as two carbon black plants in Borger process the area's oil and gas. Though oil and gas are still prominent in the region, renewable energy is also becoming established in the area. There were no wind turbines in the Texas Panhandle in the year 2000, and according to the U.S. Wind Turbine Database there are about 2,400 in the region in 2021. Additionally, the first solar farm in the region was recently built in Childress County with a second solar farm planned adjacent to it. The region's renewable energy contributes to both the Electric Reliability Council of Texas (ERCOT) and the Southwest Power Pool (SPP).





Welch Grain Company

The defense industry has also been a fixture in the region's economy and has traditionally been one of the main sources of skilled and well-paying jobs in the Texas Panhandle. The Amarillo Air Force Base opened during World War II. In its heyday, 5,600 servicemen were stationed at the Air Force Base with an additional 1,511 civilian jobs. Its closure in 1968 had a dramatic economic impact to the Texas Panhandle and impeded the growth of the region for decades. The Pantex Plant located east of Amarillo was established in 1942 to support the war effort providing conventional bombs and artillery shells. According to Pantex, it now employs 3,300 full-time personnel who ensure the safety, security, and reliability of the nation's nuclear stockpile. Bell Helicopter opened a plant in Amarillo in 1968 at the former Amarillo Air Force Base. The original facility was closed in 1990 and the production lines were moved to Fort Worth. However, in 1998 Bell Helicopter broke ground on a new Amarillo facility and has been assembling helicopters at its Amarillo plant ever since. Employment at the Bell facility in Amarillo widely ranges based on the company's contracts—employment hit a high of 1,300 workers in 2012 but the plant has operated with 600 to 800 employees in more recent years. Most of these jobs bring in talent from outside of the region due to the specialized knowledge and skillset required. Additionally, Canon Air Force Base in Clovis, New Mexico, which has 5,800 military and civilian personnel, sits less than twenty miles west of Parmer County, Texas. Although Canon AFB is not located in the Texas Panhandle region the proximity of the base to the area makes it an economic driver, especially in the western part of the Texas Panhandle.

Welch Grain Company | Dalhart, Texas

In 1926, brothers Tom and Jim Welch founded Welch Grain Company, buying and selling grain from area farmers. From one feed mill and a handful of grain elevators in and around Dalhart, Texas, the company has grown successfully and now has a total capacity of 3,356,000 bushels between six locations. After nearly a century, Welch Grain continues to market corn, wheat, and milo to farmers across the Panhandle.

Source: welchgrain.com/fccp-about-16877 | Accessed July 2021 | Photo: Paige Witthar

CEDS Primary Research Methodology


Texas Panhandle CEDS Survey

In January through March of 2021, the Panhandle Regional Planning Commission distributed an online survey to local government and economic leaders including all of the region's Mayors and County Judges, Economic Development Corporation (EDC) Directors, and Chamber of Commerce Directors about the economic state of the Texas Panhandle. Responses were received by people representing thirteen (13) cities with a population under 1,000; seventeen (17) cities with a population between 1,000 and 4,000; five (5) cities was a population between 4,001 and 10,000; all five (5) micropolitan cities (one of which is in the Amarillo Metro Area); and Amarillo.

The survey asked respondents to rate characteristics of their communities' employment, wages, housing, ability to attract business, and the diversification of their local economy. The respondents were asked the same questions about the Texas Panhandle as a whole to gauge how they viewed their community's economy relative to their perception of the regional economy.

Additionally, respondents were asked about the economic strengths and needs of their community, which city served as their regional hub and to characterize their relationship with the regional hub, and the economic impacts the community has had from the COVID-19 pandemic. The survey questions and other appendices are available on PRPC's website at theprpc.org.





CEDS Roundtable

Members of the Texas Panhandle Economic Development Advisory Committee (EDAC) who represent all twenty-six counties in the region; local leaders who responded to the survey; and local agency representatives from the Small Business Development Center, Office of the Governor, and Texas Department of Agriculture were invited to participate in a CEDS Roundtable with the purpose of collecting perspectives to create an Action Plan for the CEDS. Subsequently, eleven local economic leaders representing nine communities spread across the region met at Panhandle Regional Planning Commission's Offices in Amarillo on June 2, 2021 for the CEDS Roundtable.

The roundtable was structured into two exercises. First, participants were separated into three groups based on the population of their communities and asked to produce a SWOT analysis of the region's economy with their group members. Participants were provided with a list of economic characteristics that they could include in the SWOT, but they were also encouraged to create their own answers. The three groups then convened to compare and discuss the similarities in their SWOT analyses.

For the second exercise, the three groups were mixed up so each group included people from both small and large communities. Each group was assigned two of the most cited opportunities and two of the most common threats to workshop. Groups were asked to provide ideas and examples of how to capitalize on the opportunities they were assigned and mitigate the threats. The roundtable ended with convening all three groups to discuss the ideas that each group had developed. The roundtable groups' ideas are the framework for the CEDS Action Plan. The worksheets provided in Roundtable exercises and a summary of the information and ideas that came out of the CEDS Roundtable along with other appendices are available on PRPC's website at theprpc.org.

Current Economic Conditions

Employment and Wages

Employment prospects in the Texas Panhandle vary greatly depending on the size of the community. Often, residents of small communities commute to neighboring larger cities for work. According to a recent report published by the Federal Reserve Bank of Dallas, "Most Amarillo workers are in service occupations, with 46 percent in the retail, health services, education and food services industry clusters."

The average survey respondent from communities of fewer than 1,000 people rated their community's employment opportunities as a "2" on a scale from 1 (Poor) to 5 (Excellent) while the average Amarillo respondent rated their community's employment opportunities as a "4.5".

"We have people in our community who would like to work here [but have to commute to another town with more job opportunities]."

- Small City Survey Respondent

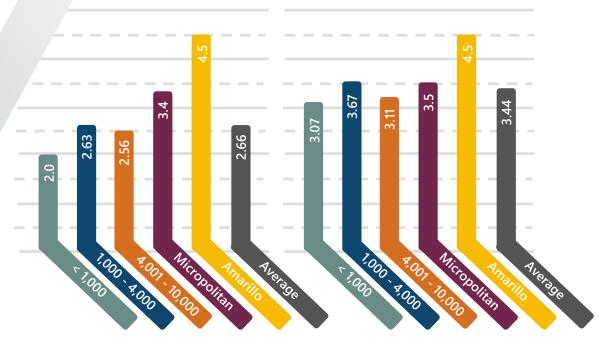
Each population group, aside from Amarillo, rated regional employment opportunities higher than their own community' s—the gap between community and regional employment opportunities tightens as the population grows (as seen on Chart 1.0). Over eighty-five (85) percent of respondents in communities of fewer than 1,000 said the supply of jobs in their community is insufficient whereas thirty-three (33) percent of respondents from the region's micropolitan cities (populations of 10,001 to 20,000) said the supply of jobs in their community is insufficient.

Chart 1.0

How would you characterize employment opportunities...

in your community?

in the region?



The graph above depicts responses as an average in a given data set delineated by community population on a scale of 1 (Poor) to 5 (Excellent).

On average, respondents in micropolitan cities and Amarillo were more likely to agree or respond neutrally to the statement "There are ample opportunities for advancement/upward mobility in my community" than people living in communities of 10,000 or less.

"Many people have been in the same position for years, salaries in town are thousands lower where the same job in a larger town would pay better."

- Survey Respondent in Community of 2,000

In general, survey respondents were neutral about their community wages as they rated wages an average of "3.17" on a scale of 1 (Poor) to 5 (Excellent). However, many contextualized wages based on a perceived low cost of living, saying on average cost of living in their community is a "2.64" on a scale of 1 (Very Low) to 5 (Very High). However, the Texas Panhandle's per capita money income of \$26,877 is 78.81 percent of the U.S. average and almost seventy (70) percent of the counties in the region meet EDA's distress criteria based on per capita money income. With current national inflation concerns, the low cost of living in the area may not persist to mitigate low incomes. Further, underemployment is also a concern in the region and may explain the consistently low unemployment numbers.

Unemployment Rates

Although there are not many major employers in the region, the area's unemployment rate is consistently among some of the lowest nationally. While jobs are available, they are oftentimes hot high paying jobs and indicates strong underemployment throughout the region. Low unemployment can partially be attributed to the prevalence of self-employment in the Texas Panhandle. According to the StatsAmerica Innovation 2.0 Comparison, the Texas Panhandle Economic Development District is in the 25th percentile for Large Establishments and 33rd percentile for Small Establishments but in the 91st percentile for Proprietorship.

Community Market | Amarillo, Texas





Welcome Sign | Hereford, Texas

Housing

One of the most definitive needs cited in both the survey respondents and roundtable participants at the local and regional level is new housing, especially outside of the Amarillo area. Sixty-four (64) percent of survey respondents said housing demand was greater than housing supply in their community.

According to five-year American Community Survey (ACS) data, 83 percent of Texas Panhandle housing units outside of the Amarillo area were built prior to 1990. The south side of Amarillo in Randall County is the only part of the region that has mirrored the U.S. rate of new builds. Thirty-seven (37) percent of the housing units in the south side of Amarillo (Randall County) has been built since 1990 while 33.1 percent of the housing units nationally have been built over the same time period. Chart 1.1 shows the how respondents rated housing in their communities.

"Housing in rural areas is both insufficient and below standards. This restricts the prospects of economic development in most cases. It also increases the need for many workers to drive significant distances for employment."

- Survey Respondent in Community of < 1,000



XIT Ranch Headquarters | Channing, Texas

The XIT Ranch was established as the result of a sale by the State of Texas of 3,000,000 acres of land spanning across ten counties in the Texas Panhandle. Brothers Charles B. and John V. Farwell of Chicago agreed provide the construction services of a \$3,000,000 new state capitol in exchange for the vast amount land. The XIT Ranch became the largest ranch in the world under fence.

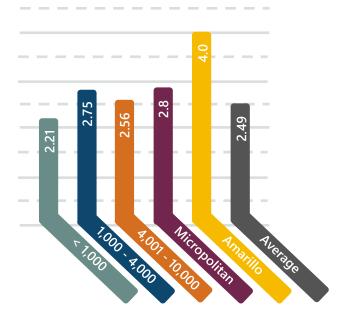
Source: XIT Museum Online Accessed: July 2021



Chart 1.1

How would you characterize housing opportunities...

in your community?



The graph above depicts responses as an average in a given data set delineated by community population on a scale of 1 (Poor) to 5 (Excellent).

Business Attraction

People in communities below 10,000 rated the Texas Panhandle's ability to attract business as higher than their own communities while micropolitan and Amarillo respondents believed the opposite (see Chart 1.2).

"Business attraction/expansion is in dire need for our town. We are in a prime location with locations available for business but do not have the knowledge on how to attract business to our location." - Survey Respondent in Community of 500

Survey respondents outside of Amarillo were not confident that their housing could support substantial job creation and respondents of all populations did not believe their workforce (qualified and available) needed to support a new major employer without the need to need to bring in a substantial outside workforce. Micropolitan cities and Amarillo respondents answered they had available incentives they were willing to use to attract business and that their community has a lifestyle that would be attractive to an outside workforce.





The graph above depicts responses as an average in a given data set delineated by community population on a scale of 1 (Poor) to 5 (Excellent).

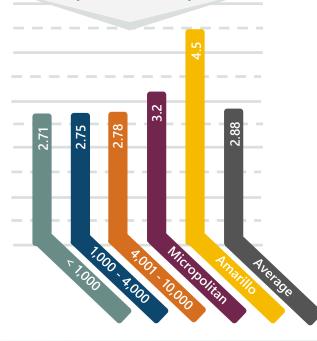
Economic Diversification

Greater economic diversification, especially for communities outside of Amarillo, is needed to build the economic resilience of the region. As stated previously, the regional economy is very largely tied to traditional industries of oil and gas production and agriculture. While there has been some diversification in local economies throughout the region, there still exists a direct correlation between the health of these traditional industries and the economic growth and prosperity throughout the region. Chart 1.3 shows community leaders' ratings of their community's economic diversity.

Chart 1.3

How would you characterize economic diversity...

in your community?



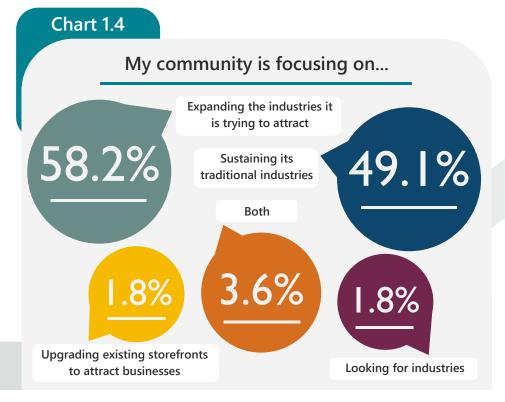
Economic leaders in communities below 10,000 were more likely to believe a decline in a specific industry would have an effect on their communities, and communities outside of Amarillo were definitive that the closing of a major employer would or has affected the economy of their community.

"We need industry other than agriculture." - Survey Respondent in Community of 2,000

"As in most Panhandle locations, we are dependent on agriculture and energy. We would love to diversify more to help offset that dependency."

- Survey Respondent in Micropolitan City

Chart 1.4 shows the economic strategy economic leaders said their communities are currently taking.



Relationship with Regional Hub

About ninety-two (92) percent of survey respondents named Amarillo as the regional hub for their community for healthcare, shopping, entertainment, etc. with a few respondents (primarily in cities under 1,000) saying a Texas Panhandle micropolitan city or City outside of Texas Panhandle was their regional hub.

Most communities characterized their community's relationship with Amarillo as neutral or positive. However, about seventy-four (74) percent of respondents disagreed or strongly disagreed that Amarillo brings tax dollars into their community with only three respondents, all in micropolitan cities, agreed Amarillo brings tax dollars into their communities.

The effect respondents believe Amarillo has on their community's economy ranged depending on the size of the city. People in the smallest

communities (under 1,000) mostly thought Amarillo isolates itself form its neighboring, smaller communities, but larger communities did not. About sixty-four (64) percent of people in communities from 1,000 to 4,000 people think Amarillo provides resources and opportunities for their communities, but every other community category had more people answer that Amarillo draws resources and opportunities away from their communities. Additionally, seventy-five (75) percent of respondents in communities of 4,001 to 10,000 said Amarillo has decreased their community's population. Micropolitan communities leaned slightly more toward "Amarillo contributes to employment opportunities in my community." and "Amarillo supplies workforce for businesses or industry in my community", but smaller communities tended to believe the opposite.

In 2019, twelve West Texas A&M University art students and Assistant Professor of Painting and Drawing Jonathan Revett, painted a new mural on the corner of Fourth Avenue and 23rd Street in Canyon, Texas. The students were inspired by the history and culture of the Panhandle region and decided to focus on a theme which would exemplify the region's diverse culture. A pioneering couple and sheep herder are featured set against the backdrop of the familiar landscape of Palo Duro Canyon and Lighthouse rock formation. Students also choose to paint notable locals including Georgia O'Keefe, Col. Charles Goodnight, Matthew Bone's Hooks and Quanah Parker as facades in the canyon cliffside.

A New Day Mural | Canyon, Texas

Source: Canyon News Accessed: July 2021 Photo: Paige Witthar

SWOT ANALYSIS

Survey respondents were asked about the strengths of their community and their community's most important economic needs. Chart 1.5 and 1.6 reflect their answers as the average for each of the following population groups and overall survey average.

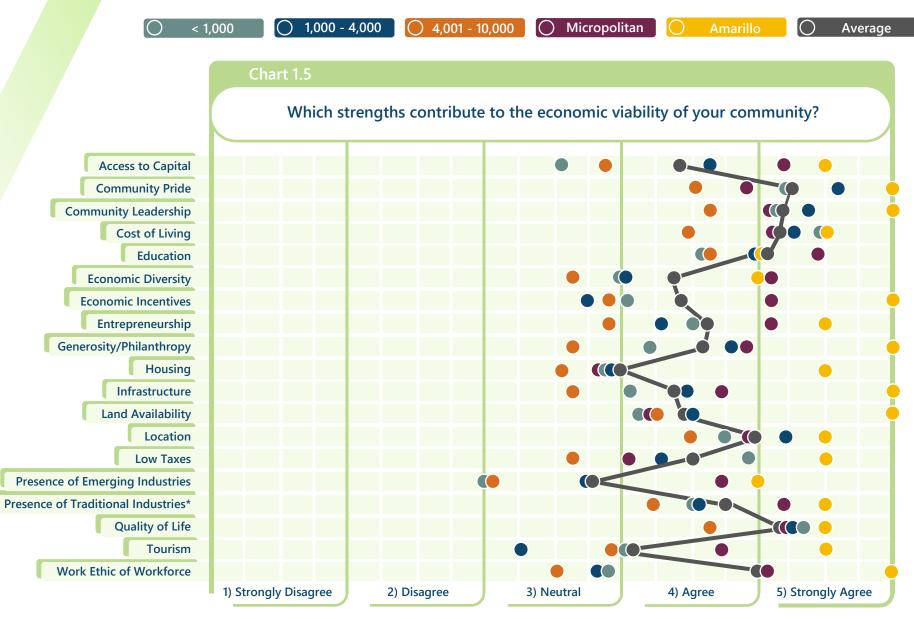
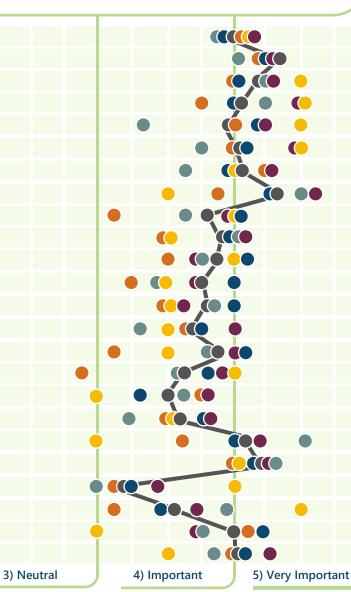


Chart 1.6

1) Very Unimportant

2) Unimportant

What are the most important needs to grow or sustain the economic viability of your community?





Based on the information gathered from the Texas Panhandle CEDS survey, participants in the CEDS Roundtable worked on SWOT analyses charts in three peer groups. The economic factors named in the categories "Strengths", "Weaknesses", "Opportunities" and "Threats" were found to have the most commonality between the cross section of communities represented.

Strengths

Community Pride and Quality of Life

The Texas Panhandle prides itself in its close-knit communities of neighborly, "salt of the earth" people.

"[The] region has a reputation for being hard working and willingness to take on a task and see it to completion—some call it the Panhandle Pioneer Spirit." - Survey Respondent

The industriousness of the region combined with qualities like low taxes (no state income tax, no personal property tax etc.), a family-friendly culture, open land, little traffic, etc. make it an attractive place to open or move a business.

Cost of Living

The State of Texas has experienced a high in-migration in recent years largely due to the comparatively lower cost of living in Texas than other states.

Higher Cost of Living by Percentage Compared to Amarillo

San Antonio	13%	
Lubbock	14%	
Houston	17%	
Austin		25%
Dallas		33

Based on CNN Money's Cost of Living calculator it is more expensive to live in San Antonio by thirteen percent, Lubbock by fourteen percent, Houston by seventeen percent, Austin by twenty-five percent, and Dallas by thirty-three percent than it is to live in Amarillo.

Education

The State of Texas The survey respondents and focus group rated education, especially K-12, as one of their community's biggest strengths.

Amarillo College

Frank Phillips College

Clarendon College

Amarillo, Dumas, and Hereford

Borger, Perryton, and Dalhart

Clarendon, Pampa, and Childress

The Texas Panhandle has an acclaimed regional university, West Texas A&M University located about twenty miles south of Amarillo in Canyon. The region also has three strong community colleges which play key roles in workforce training in many of the region's communities.

Generosity and Philanthropy

Generosity is part of the fabric of several Texas Panhandle communities. The region benefits from the philanthropic legacies of early Texas Panhandle settlers who made money in cattle and oil as well as an abundance of non-profits that have been founded in recent years.

The region's generosity was exemplified by the Amarillo Area Foundation's fifth annual "The Panhandle Gives" campaign in the midst of the COVID-19 pandemic. The event is a weeklong opportunity for regional nonprofits to raise money that can be amplified by the Amarillo Area Foundation through its Amplification Fund. Collectively more than 5,000 donations raised \$3.5 million for more than 150 nonprofits spanning the region, almost doubling the amount given during the 2019 campaign.



West Texas A&M University Canyon, Texas

In 1909, Canyon, Texas became the home of West Texas State Normal College as an institution for educating teachers. It steadily grew over the next decade, surviving a devastating fire in 1914 and celebrating in 1916 the construction of Old Main pictured to the left. In 1922, the institution saw its first name change to West Texas State Teachers College, "Teachers" was dropped in 1949, and in the 1960s, the College became a University. West Texas State University continued to grow and joined the A&M system in 1990 and becoming West Texas A&M University in 1993. In recent years, WTAMU has become a top nationally ranked University according to the U.S. News and World Report. In the Fall of 2020, WTAMU saw the largest enrollment in the schools history with a total of 10,169 students.

Source: WTAMU.edu Accessed: July 2021

Medical

Amarillo serves as a center for medical care for the Texas Panhandle as well as parts of Eastern New Mexico, the Oklahoma Panhandles, and Southern Kansas. The medical complex includes Northwest Texas Healthcare System, BSA Health System, the Thomas E. Creek VA Medical Center, and the Texas Tech University Health Sciences Center. Additionally, a wide variety of specialists practice medicine in Amarillo. Most Texas Panhandle communities larger than 4,000 people have a community hospital and those with populations over 1,000 usually have a medical clinic.

Value-Added Agriculture

The region's economic core in agricultural production is enhanced by agricultural processing. The region's beef is processed at several plants which employ thousands and multiple dairy facilities make milk into cheese, butter, and other milk products. A couple of homegrown value-added agriculture companies include Merrick Pet Care, a pet food company founded in Hereford, and MILO Insulation, a company in Tulia producing loose fill attic insulation made from sorghum.



Milburn-Price Culture Museum | Vega, Texas



The Milburn-Price Culture Museum exists as a center for sharing the culture and history of the Western Panhandle. Located in Vega, Texas, this Oldham County museum is a former hardware store featuring a stunning mural which tells the story of Comancheros, nomadic traders of the plains. The museum highlights the role agriculture, energy, and Route 66 played in the development of the region. Source: Texas Plains Trail Accessed: July 2021

Dilapidated Buildings

Many communities in the Texas Panhandle have commercial buildings which are dilapidated but leadership faces problems in revitalizing or demolishing the structures due to absentee ownership and the lack of resources to enforce code. These vacant and abandoned properties have negative spillover effects that impact neighboring properties and, when concentrated, entire communities. Research links foreclosed, vacant, and abandoned properties with reduced property values, increased crime, increased risk to public health and welfare, and increased costs for municipal governments.



The City of Borger found a creative solution to the issue of deteriorating buildings in their downtown district. The photo above depicts a new mural celebrating landmarks and familiar sites around Borger while masking the boarded store front



General Infrastructure

Aging regional infrastructure and increasing infrastructure demands pose a great concern to many of the communities in the Texas Panhandle. Water and sewer infrastructure were largely put in place prior to 1960 throughout the region; and, limited local fund availability over the last half century has resulted in failing infrastructure that cities must address.

Communities are utilizing local funds, low interest loans, and the Community Development Block Grant Program to address this issue and increase local infrastructure capacity to address growing economic demands. Unfortunately, communities with small populations that can only generate very small amounts of capital through the normal channels of property taxes and utility rates combined with dwindling federal and local fiscal resource availability create a concern for the region regarding locality ability to maintain and expand infrastructure.

Housing

As stated prior, new housing is desperately needed throughout the region due to population growth or dilapidation of existing housing. A variety of housing is in needed including single and multi-family housing, as well as affordable and mid-range housing. However, Panhandle communities have been challenged to attract builders. Although micropolitan cities and small towns need housing, the volume of their demand does often not present the same business opportunity that subdivisions do in larger cities. Mobilization costs are also often higher when building in rural communities than urban areas.

Population Limitations

Due to the size of our communities, the leaders in our cities and counties wear multiple hats. Our average survey respondent self-reported they serve/ served about three roles in their community—the respondents in communities of less than 1,000 and in communities of 4,001 to 10,000 serve four or more roles. Roundtable participants verbalized that the population limitations they experience make it difficult to find people who will step up in the community. However, population limitations also mean the community members have filled the same roles over long periods of time which leads to the loss of community knowledge when a leader moves or passes away and a prevailing desire to "do things the way they always been done".

Water Supply

Over ninety (90) percent of the Texas Panhandle's groundwater comes primarily from the Ogallala Aquifer. Water use throughout the High Plains, attributed to primarily to irrigated farming, is causing depletion of the aquifer at a rate that the Ogallala's recharging rate of less than 1 inch per year cannot keep up with. Through regional water planning, ground water districts are working to adopt practices to slow the depletion of the Ogallala. However, the Ogallala's depletion plays a persistent challenge for the Texas Panhandle's economy.



Barrio Neighborhood | Amarillo, Texas

In 2018, the City of Amarillo adopted the Barrio Neighborhood Plan. With the neighborhood organization, the Barrio Neighborhood Planning Committee (BNPC), many community partners, and local leaders, several focus areas and goals have been set to improve infrastructure including alleyways and introducing opportunities for multi-modal transportations as well as tackling various nonresidential development and maintenance and neighborhood health and safety.

Another important aspect of the plan and priority of the BNPC is to find ways to enhance the neighborhood identity and related amenities. This includes incorporating culture and history and better defining and featuring the neighborhood. A product of this effort is the mural pictured to the right and below on SE 10th Avenue in Amarillo, Texas.

Source: Amarillo.Gov Accessed: July 2021 Photo: Paige Witthar Mural Artist: Joey Martinez

Opportunities

Business Attraction and Expansion

Communities across the region are looking to attract new businesses and aid their successful, established companies in expanding. Many are particularly looking for new industries to diversify their economies. Amarillo has been successful recently in attracting businesses outside of the scope of its traditional industries. Texas Tech University just built its School of Veterinary Medicine in Amarillo, with a focus on training large animal and rural veterinarians. The school will welcome its first class in the fall. Additionally, Sharpened Iron Studios, a film production studio that is also teaching curriculums for Amarillo College students was established in Amarillo in 2020.

Community Leadership

One of the most important factors for sustaining small communities is fostering community involvement and leadership in younger generations. According to StatsAmerica, the region's Salad Days population growth (StatsAmerica's metric for annual average growth rate for the population ages 25 to 44 from 2002 to the latest year available) is in the 81st percentile. With much of the population in this desirable population window, it is advantageous for cities to cultivate leadership skills in this age group to ensure the future of their communities.

Strengthening ties to communities through leadership opportunities is also a measure to counter outmigration.

Cultural Attractions

Roundtable participants agreed that adding regional cultural attractions or more effectively marketing existing attractions is a good strategy for spurring economic development. In 2019 Amarillo became the home of the Sod Poodles, a new minor league baseball team which is currently the Double-A affiliate for the Arizona Diamondbacks. Additionally, Historic Route 66 runs horizontally through the Texas Panhandle and the area has recreational attractions including Palo Duro Canyon State Park and Lake Meredith. Several communities in the Texas Panhandle have large community events which draw tourism such as Wild and Free on Highway 83, the XIT Rodeo & Reunion, etc.

Downtown Revitalization and Community Beautification

In recent years, Texas Panhandle communities have renewed their focus on improving their downtowns in order to spur economic development. Five communities have received Downtown Revitalization grants for sidewalk infrastructure through the TxCDBG Downtown Revitalization Program and

The Amarillo mural to the right depicts art work and landmarks representative of Route 66, Cadillac Ranch, Bell Helicopter, Palo Duro Canyon, the Big Texan, Pantex Plant, and Hodgetown Stadium.

> Photo: Paige Witthar Mural Artist: Joey Martinez



several economic development corporations have created façade grants available for downtown businesses.

Job Training

The Texas Panhandle has low post-secondary educational attainment with thirty -three (33) percent of the population whose highest education level is "Some College" and twenty-two (22) percent of the population with a "Bachelor's/Grad/ Professional Degree".

Roundtable participants believe that putting resources into job training at trade schools and community colleges will lead to a better talent pool for existing businesses and aid economic development staff in attracting new business. However, some participants voiced concern that if the jobs requiring these skills are not already abundant, job training programs will lead to an acceleration of outmigration to metro areas who have more opportunities for people to utilize their newly acquired skill or certificate.

Location

The Texas Panhandle's central location, open land, and interstates make it primed for economic growth. Interstate 40 (I-40) runs east and west through the center of the Texas Panhandle spanning 177 miles from the Texas/New Mexico border to the Texas/Oklahoma border—Amarillo sits about halfway between Albuquerque, New Mexico and Oklahoma City, Oklahoma on I-40. Additionally, the planned Ports-to-Plains Corridor, including parts of US 87 and US 287, runs north and south through the vertical span of the region. The Texas Panhandle also has abundant freight rail (primarily BNSF) and an international airport in Amarillo.

Though location has been an underutilized asset of the Texas Panhandle in the past, new opportunities are emerging largely due to location. An Amazon

warehouse which will employ over 500 people fulltime is currently under construction in Amarillo and anticipated to open in early 2022.

Emerging Industries

Growing and attracting emerging industries was named as an important opportunity by our roundtable participants that will also work toward the aim of diversifying the regional economy. Local education institutions are key to the achievement of this vision. Amarillo College recently launched its Innovation Outpost, as part of an EDA project, with the mission to "advance industrial innovation, digital transformation and twenty-first century skill development to foster a more competitive and advanced economy in West Texas."



Amarillo College Innovation Outpost | Amarillo, Texas

In 2019, Amarillo College was awarded a financial grant from the Economic Development Administration (EDA) in the amount of \$1,500,000 to renovate and build out a maker space at Amarillo College's downtown campus. The Innovation Outpost will include over 4,500 s.f. of networking space designed to foster collaboration and innovation among local businesses, entrepreneurs, and AC students. Architect Parkhill, Smith & Cooper has designed a state of the art facility featuring utilitarian coworking spaces and equipped wood and metal shop.

Threats

Lack of Economic Diversity

There have been recent efforts to diversify the regional economy by bringing in new industries, mostly in Amarillo. However, much of the region is still deeply connected to agriculture and/or oil & gas.

Small communities with a limited number of people can find it more advantageous to tailor resources and job training to a specific industry. Even so, adopting this economic strategy means dips in the commodities market hurt the entire community.

"The oil and gas industry in this community has fallen on very hard times, we are mostly natural gas producers and there is an overabundance of natural gas in this country and it is easy to find and produce. Many companies have closed and many, many folks have lost their jobs. Add COVID to this and things are just ugly around here at this time."

- Northeastern Panhandle Survey Respondent

A respondent from another community tied to the oil & gas industry had a similar sentiment stating, "When the oilfield is active jobs are good and when the oilfield is down times are hard." The Panhandle Workforce Development Board in partnership with area community colleges and high schools are providing a broader offering of certifications and training in the area to develop the region's workforce for a more diversified economy.

"Out of Sight, Out of Mind"

Although the Panhandle region accounts for ten (10) percent of the land in Texas, the population only represented 1.51 percent of the State in 2020 according to a projection from the Texas Demographic Center.

Even though the population is growing in the region, the State's growth is anticipated to outpace the region to represent only 1.19 percent of the State's population in 2050. The isolation of the Texas Panhandle is compounded by our geographic distance from our State Capital and the metro areas of the State. Amarillo is closer to the capitals of Oklahoma, New Mexico, and Colorado than it is to Austin. The region's small population and geographic isolation make residents feel their interests are overshadowed at the state level.

Insufficient Internet Speed and Fiber

According to December 18, 2020 Connected Nation data, fourteen of the counties in the region have less than fifty (50) percent availability of Fixed, Terrestrial Non-Mobile Broadband Service of 100 Mbps Download/10 Mbps Upload. The COVID-19 pandemic accentuated the importance of Internet for work and school. While Texas Panhandle economic leaders have seen the pandemic as an opportunity to attract people to rural communities with the proliferation of jobs becoming remote, having quality Internet will be a basic requirement for getting people to move to small communities.

"I truly believe we will see many moving "back" or "in" to [our community] for that "micro" rural life. If we are able to give them adequate internet infrastructure, then some of the other bigger quality of life things can be forgiven and they will be happy to be here."

- Survey Respondent in Community of 1,600

COVID-19 PANDEMIC

The Coronavirus (COVID-19) pandemic presented both economic and public health challenges for the Texas Panhandle Region. However, the impact ranged widely in the region depending on the community and industry.

Initially, COVID-19 hit the Texas Panhandle harder than most regions, with infections becoming a widespread issue. The public health risk was critical enough that Phase One of the Governor's Plan to Open Texas was delayed for four counties in the Panhandle (out of five counties statewide that were postponed). The shutdown disrupted regular economic activity, with the average unemployment rate in the Panhandle area rising from 2.5% to 7.8% in June of 2020. As of June 2021, the region's unemployment rate is down to 4.8%.

The shutdown, however, did not necessarily mean disruptions that resulted in economic strife. For some communities whose residents normally go to larger cities for shopping, sales tax was up due people shopping locally for goods to reduce the risk of infection. Communities whose economies are tied to large events (i.e. festivals, rodeos, etc.) struggled in 2020 due to having to cancel events or hold them in a reduced capacity.

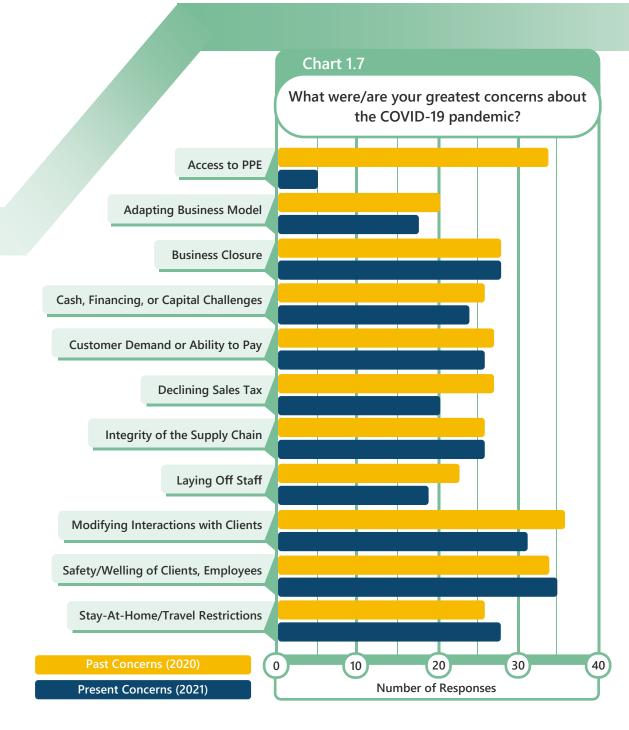
"The travel restrictions and business closures have devastated businesses, especially small businesses in my community. The limiting of gatherings in our community has had a detrimental effect on our residents. This isolation created depression in many of our citizens."

- Survey Respondent in Community of 1,000

#AmarilloIsOpen Marketing Partner Initiative

In June of 2020, the Amarillo Economic Development Corporation announced a new marketing partner initiative in order to boost local businesses during the COVID-19 pandemic. This included marketing materials such as the flyer pictured to the right as well as yard signs, posters, and social media graphics. *Source: MyHighPlains Accessed: July 2021*





Communities tied to the oil and gas industry were deeply hurt when oil prices hit an eighteen-year low at the beginning of stay-at-home orders in March 2020. Inversely, demand increased at agricultural processing plants which was deemed essential work as people flocked to grocery stores for supplies. This became problematic when hot spots formed at meatpacking plants in the region resulting in a spike of COVID-19 cases in May 2020.

Chart 1.7 shows survey respondents greatest concerns about the COVID-19 pandemic in 2020 and at the time of the survey (January through March 2021).

Despite the initial toll of the COVID-19 pandemic, the Texas Panhandle's economic outlook is emerging brighter. In 2020, all but three (3) of the twenty-six counties in the region had an increased unemployment rate, but as of June 2021, none of the Texas Panhandle counties are distressed based on unemployment rate. The region, which was overwhelmed by COVID-19 cases at times in 2020, later led the nation in vaccination rates in January 2021. Though 2020 caused economic hardships, the tenacity and ingenuity of the region enabled it to manage to through the pandemic and are proving key to emerging stronger in 2021.

ACTION PLAN

As a Council of Governments, one of PRPC's most powerful contributions to the region is through connecting people to resources and to one another. Therefore, many of the strategies for accomplishing the objectives in our CEDS Action Plan is through connection.

Vision: Positively affect the quality of life of the region's people by building, growing, and attracting economic activity in the Texas Panhandle region.

Goal 1: Improve or build physical assets and infrastructure in rural communities.

Objective 1.1 Improve general public infrastructure throughout the Texas Panhandle.

Strategy: Provide Texas Panhandle communities with information on infrastructure funding opportunities and assist them in pursuing infrastructure grants.

Stakeholders and Timeline: Panhandle Regional Planning Commission works with all of its cities and counties to assist with infrastructure grant on an ongoing basis. PRPC has been involved in the application and administration process of hundreds of infrastructure grants through many State and Federal entities including but not limited to: Texas Department of Agriculture TxCDBG program, Texas Department of Transportation, the Economic Development Administration, and Texas Water Development Board. PRPC will continue to maintain ties to funding entities to monitor and assist communities in the development of grant applications for the improvement of public infrastructure.

Objective 1.2 Revitalize or remove dilapidated buildings and reduce absentee ownership in rural communities.

Strategy 1: Share code of ordinances among Texas Panhandle communities so communities can adopt new or updated ordinances to better suit the problems they currently experience with rundown buildings and junk.

Stakeholders and Timeline: Communities who have recently updated their ordinances may allow for PRPC to disseminate the ordinance to neighboring communities looking to adopt new or updated ordinances on an ongoing basis.

Strategy 2: Evaluate the feasibility of employing a regional code enforcement officer who would be shared by communities.

Stakeholders and Timeline: Stakeholders would include PRPC and any Panhandle communities interested in contributing funding in order to share the code enforcement officer. The feasibility evaluation would happen in the first and second year, with the potential creation of the position after the initial assessment period. Pursuing the creation of Regional Code Enforcement Officer would be dependent on the outcome of the feasibility study and the realities associated with the funding and logistics for the creation of such a position.

Objective 1.3 Attract builders to rural Texas Panhandle communities.

Strategy: Identify best practices in other parts of Texas and hold a regional networking event for cities, builders, and subcontractors.

Stakeholders and Timeline: PRPC will host the event with the participation of its cities and people from the regional construction industry. This event will occur in year two or three but may be held in future years based on the feedback from the event and the outcome of connections made at it.

Goal 2: Bolster economic development projects in the region.

Objective 2.1 Assist Texas Panhandle communities in their pursuit of attracting new business.

Strategy: Provide knowledge about economic development tools to Texas Panhandle communities and assist them in utilizing those tools to attract business.

Stakeholders and Timeline: PRPC will continue to assist Texas Panhandle communities who are trying to attract a company interested in relocating to the community by utilizing all available resources including sharing demographic information, providing knowledge of incentive programs available to EDCs, and assisting with programs or grants that a community may be able to utilize as an economic development tool to attract the company.

Objective 2.2 Empower the small communities to utilize their economic development tax revenue to take on economic development projects that will benefit their communities.

Strategy: Educate small communities on their economic development tax.

Stakeholders and Timeline: Communities PRPC will put together a one-day training to educate communities who are too small to employ economic development staff on their applicable economic development tax (whether Type A or Type B). City Managers, City Secretaries, and EDC Board members in our small Texas Panhandle communities will be the intended audience with local lawyers who deal in municipal law and EDC Directors of larger regional cities serving as speakers at the training sessions. This training will occur in year one but may be held in future years based on the feedback from the training.

The Quitaque Country Club offers greetings from Quitaque, Texas in the mural pictured to the right. A celebration of the nature in the area, the mural features wildlife of the Panhandle including quail, buffalo, longhorn sheep, and deer all set against the background of the beautiful Caprock Canyons.

Photo: Paige Witthar



Goal 3: Slow outmigration from small Texas Panhandle communities.

Objective 3.1 Invest in growing leadership in small communities.

Strategy 1: Identify best practice and hold a regional training on how to start a community leadership program.

Stakeholders and Timeline: Several Chambers of Commerce or other community organizations in Amarillo and micropolitan cities hold annual community leadership programs which take a cohort through an eight to nine-month class to develop leadership skills and gain a better understanding of assets and opportunities in their communities. Current programs include Leadership Amarillo & Canyon, Leadership Perryton, Leadership Hereford, and Leadership Borger. PRPC plans to host a regionwide training on how to start a Community Leadership Program with sessions taught by the people who facilitate the existing programs in the region in order to plant some community leadership programs in some of our mid-sized and small communities in order to build their pipelines of leadership.

Strategy 2: Ensure small business continuity in small Texas Panhandle towns by connecting near-retirement business owners with local entrepreneurs.

Stakeholders and Timeline: PRPC will connect the EDCs in the Texas Panhandle to a small business transition specialist(s) through an Economic Development Advisory Committee meeting or other training in the second or third year of the CEDS cycle, so EDC directors can get the contacts and knowledge to assist in the transfer of local businesses from one generation to the next.

EVALUATION FRAMEWORK

Our annual update to the CEDS is our opportunity to measure the success of the initiatives from the Action Plan and recalibrate as economic conditions require the plan to adapt. PRPC will measure the metrics associated with each Action Plan objective and rate the year-over-year progress of that objective as positive, neutral, or negative in addition to tracking the regional success (EDA distress) metrics. Positive progress made at the community level across the Texas Panhandle, should in time positively affect the regional economic outlook.

Regional Measures of Success

The achievement of an objective is unlikely to independently move regional statistics. However, multiple community-level successes can cause the desired regional successes measured by increases in per capita money income and per capita personal income so our region's number of distressed counties decreases.

Community-Level Measures of Success

Determining the achievement of CEDS objectives will come primarily through tracking community-level data including the number of new jobs, housing units, economic development projects, leadership program graduates, etc.



Located in the historic Downtown District, the mural pictured to the left depicts a scene of what life was like in Childress, Texas in 1902. In recent years, many businesses have cropped up in the area including micro breweries, barber shops, specialty stores, hotels, and restaurants.


Photo: Kathryn English

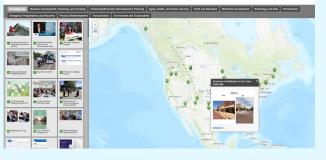
Objective **Metrics for Community Success Metrics for Regional Success Objective 1.1** New Infrastructure Projects Improve general infrastructure throughout the **Infrastructure Failure Incidents** Texas Panhandle. **TCEQ** Violations **Objective 1.2 Cities with Updated Ordinances** Revitalize or remove dilapidated buildings and New Retail Spaces Available Number of Distressed Counties in the reduce absentee ownership in rural communities. **Beautification Programs Texas Panhandle Objective 1.3** Attract builders to rural Texas Panhandle New houses Per Capita Money Income communities. **Objective 2.1** New Businesses Per Capita Personal Income Assist Texas Panhandle communities in their pursuit New Jobs Created of attracting new business. **Objective 2.2 Unemployment Rate** Empower the small communities in the region to **New EDC Projects & Programs** utilize their economic development tax revenue to New Economic Development take on economic development projects that will Corporations in the Region benefit their communities. Leadership Programs **Objective 3.1** Leadership Program Graduates Invest in growing leadership in small communities. **Small Business Ownership Transitions**

Over the five-year period, the Action Plan will be assessed annually on a ratings scale with plus (+) indicating positive improvements, the letter "S" indicating the metric has been sustained from the previous year, and a negative (-) indicating a decline in performance over the past year.

2022 UPDATE

Panhandle Regional Planning Commission received a 2021 NADO Impact Award for the Economic Development District's work with communities on downtown revitalization through grant applications and project administration for Texas Department of Agriculture - Texas Community Development Block Grant (TxCDBG) and Texas Department of Transportation programs. Since 2018 these efforts have led to over \$4.7 million in grant funds for infrastructure improvements throughout downtown districts in the Texas Panhandle to make downtown areas safer, attract new customers, and fill building vacancies.





In May 2022, PRPC Staff hosted *Homegrown Economic Development,* an economic development workshop designed for the small communities with an economic development sales tax in the Texas Panhandle. Thirty-six people attended representing fifteen economic development corporations or cities in the region and other regional stakeholders.





Home on the Panhandle Plains, a housing event for Texas Panhandle cities to meet and network with developers, builders, contractors, etc., was held at the Amarillo Civic Center on June 7, 2022. The event was organized by PRPC Staff and attended by leaders from twelve communities.

Objective

Objective 1.1

Improve general infrastructure throughout the Texas Panhandle

- 7 New TxCDBG Community Development projects & 3 EDA projects funded

Objective 1.2

Revitalize or remove dilapidated buildings and reduce absentee ownership in rural communities.

- 7 New Downtown Revitalization projects funded

Objective 1.3

Attract builders to rural Texas Panhandle communities.

- Home on the Panhandle Plains event

Objective 2.1

Assist Texas Panhandle communities in their pursuit of attracting new business.

Objective 2.2

Empower the small communities in the region to utilize their economic development tax revenue to take on economic development projects that will benefit their communities.

- Homegrown Economic Development Workshop

Objective 3.1

Invest in growing leadership in small communities.

Metrics for Community Success

+	New Infrastructure Projects
+	Infrastructure Failure Incidents
+	TCEQ Violations
S	Cities with Updated Ordinances
+	New Retail Spaces Available
+	Beautification Programs
+	New houses
+	New Businesses
+	New Jobs Created

+ New EDC Projects & Programs

- New Economic Development Corporations in the Region
- S Leadership Programs
- S Leadership Program Graduates
- S Small Business Ownership Transitions

Metrics for Regional Success

Number of Distressed Counties in the Texas Panhandle

18 of 26 Counties in the Region: Briscoe, Castro, Childress, Collingsworth, Deaf Smith, Donley, Gray, Hall, Hansford, Hartley, Hutchinson, Moore, Ochiltree, Oldham, Parmer, Potter, Swisher, and Wheeler *No Change Since 2021

Regional Per Capita Money Income

\$27,709

Regional Per Capita Personal Income

\$52,342

Regional Unemployment Rate

4.23%

Texas Panhandle EDA Projects

3 New Investments Totaling \$5.9 Million - PRPC Workforce : \$2.5 Million - Dumas EDC: \$1 Million - Amarillo EDC & City of Amarillo: \$2.4 Million

Over the five-year period, the Action Plan will be assessed annually on a ratings scale with plus (+) indicating positive improvements, the letter "S" indicating the metric has been sustained from the previous year, and a negative (-) indicating a decline in performance over the past year.

2023 UPDATE

Groundbreaking at a Groundbreaking Pace

PRPC Staff are actively administering state and federally-funded grant projects totaling over \$22 million. These investments include forty-four (44) construction projects in thirty-one (31) communities throughout the region. Projects include water and wastewater improvements, infrastructure for industrial parks, sidewalk replacement in downtown areas, a senior center, and several community park improvements.



Major Employer Changes

Companies have made several major announcements in the last year about their Amarillo area operations.

CVMR is constructing a

500,000-square foot, \$1.5 billion critical minerals refinery that is expected to add more than 1,000 new jobs to the area.

↓ In August 2022, ASARCO closed its copper refinery in Amarillo after failed labor negotiations. The closure affected about 50 employees. In December 2022, the U.S. Army selected the Bell V-280 Valor as its next-generation assault aircraft with a contract that could be worth over \$70 billion. The aircraft will be manufactured at Bell's Amarillo plant and is expected to lead to major growth at the facility.

In December 2022, AIG announced it would be laying off 461 employees in the first half of 2023 at its Amarillo offices to restructure business functions.

Several meatpackers and food

manufacturers are moving or expanding in the Amarillo area—Producer Owned Beef will invest \$670 million in a new beef processing plant that will create 1,600 jobs; Caviness Beef Packers has constructed a new \$50 million facility which will add up to 200 new jobs to its current Amarillo workforce; and Cacique Foods opened its new \$88 million Amarillo plant in Spring 2023 which has created over 200 new jobs.

Objective

Objective 1.1

Improve general infrastructure throughout the Texas Panhandle

- 12 New TxCDBG Community Development projects

Objective 1.2

Revitalize or remove dilapidated buildings and reduce absentee ownership in rural communities. - 2 New Downtown Revitalization projects funded

Objective 1.3

Attract builders to rural Texas Panhandle communities.

Objective 2.1

Assist Texas Panhandle communities in their pursuit of attracting new business.

Objective 2.2

Empower the small communities in the region to utilize their economic development tax revenue to take on economic development projects that will benefit their communities.

Objective 3.1

Invest in growing leadership in small communities.

Metrics for Community Success

+	New Infrastructure Projects
+	Infrastructure Failure Incidents
+	TCEQ Violations
S	Cities with Updated Ordinances
+	New Retail Spaces Available
+	Beautification Programs
	N. 1
+	New houses
+	New Businesses
+	New Jobs Created

- + New EDC Projects & Programs
- New Economic Development Corporations in the Region
- S Leadership Programs
- S Leadership Program Graduates
- S Small Business Ownership Transitions

Metrics for Regional Success

Number of Distressed Counties in the Texas Panhandle

18 of 26 Counties in the Region: Briscoe, Castro, Childress, Collingsworth, Deaf Smith, Donley, Gray, Hall, Hansford, Hartley, Hutchinson, Moore, Ochiltree, Oldham, Parmer, Potter, Swisher, and Wheeler *No Change in 2022 or 2023

Regional Per Capita Money Income

\$29,294

Regional Per Capita Personal Income

\$58,092

Regional Unemployment Rate

3.34%

Texas Panhandle EDA Projects

No New EDA Investments in the Last Twelve Months

Over the five-year period, the Action Plan will be assessed annually on a ratings scale with plus (+) indicating positive improvements, the letter "S" indicating the metric has been sustained from the previous year, and a negative (-) indicating a decline in performance over the past year.

ECONOMIC RESILIENCE

PRPC has traditionally taken a steady-state approach to economic resilience through its coordination of a wide variety of regional plans and in its work with regional partners on EDA projects which promote economic diversity. Through the eight strategies outlined in the CEDS Action Plan, PRPC will be working over the next five years to expand its steady-state approach.

Additionally, building relationships among the Economic Development Advisory Committee (EDAC) and holding quarterly meetings of the body is the primary information network of PRPC as the Economic Development District. The committee is comprised of EDC and Chamber of Commerce Directors, City Managers and City Secretaries, and EDC Members representing every county in the Texas Panhandle. Through the reports each member presents at the meetings, the rest of the body and the Economic Development District are made aware of the positive progress in communities as well as the threats on the horizon. As a Council of Governments, PRPC is also well-suited for bringing other regional stakeholders to the table when a threat is imminent to the economy of a community or the entire region.


The mural below depicts the many attractions found in the City of Shamrock including

The foundation of regionalism in the Texas Panhandle makes the area better poised to enact both steady-state and responsive economic resilience tactics. Regionalism is part of the fabric of the Texas Panhandle and communities often work together to address their shared challenges, capitalize on opportunities, and weather hard times. When asked about their community's responsibility to neighboring cities, respondents believed they had a duty to their neighbors and vice versa.

"It is our responsibility to collaborate with one another, regardless of size. We should be willing to help each other with business attraction to the region – and I think we often do a good job of that." - Survey Respondent in Micropolitan Community


"We cooperate closely with out two neighboring cities to provide services such as home meal delivery, fire protection, EMS services, other emergencies within the cities and rural areas. This enhances these services while reducing cost to each individual entity. We also strive to cooperatively increase tourism in our area."

- Survey Respondent in Community of 500





Texas Panhandle Comprehensive Economic Development Strategy



CEDS 2022-2026

This document is a production of the Panhandle Regional Planning Commission in partnership with the Texas Panhandle Economic Development Advisory Committee and has been produced with funding from the U.S. Department of Commerce Economic Development Administration.

Special thanks to PRPC Local Government Services staff members Paige Witthar, Christopher Jackson, and Kathryn English.

Additional information and appendices may be found at theprpc.org.

PRPC Board of Directors

Chair Dan Looten | Judge, Carson County

Vice-Chair, Mayor Tobe Shields City of Spe Secretary, Sheriff Salvador "Sal" Rivera Castro Cou Judge Don Allred Oldham Co Commissioner Juan Cantu Lipscomb C Cleo Castro City of Cac Steven Cortez City of Her Mayor Buster Davis City of Gru Judge Christy Dyer Randall Co Dr. Bill Hallerberg Canadian F Judge John Howard, M.D. Donley Cou Judge John James Collingswo Judge Kim Jones Childress C

City of Spearman Castro County Oldham County Lipscomb County City of Cactus City of Hereford City of Gruver Randall County Hartley County Canadian River MWA Donley County Collingsworth County Childress County Judge Harold Keeter Judge Wayne Nance Mayor Ginger Nelson Oscar Ostos Karen Price Walter "Four" Price Alderwoman Yolanda Robledo Winston Sauls Phillip Self Mayor Pro-Tem Pat Sims Mayor Kerry Symons Judge Nancy Tanner Mayor Ricky White Swisher County Briscoe County City of Amarillo City of Amarillo City of Pampa Representative, District 87 City of Bovina City of Borger Greenbelt MIWA City of Dumas City of Perryton Potter County City of Friona

